Introducing Census Bureau Economic Programs and Data Tools

NY State Data Center Annual Affiliates Meeting September 13-14, 2018

Presented by: Andrew W. Hait U.S. Census Bureau

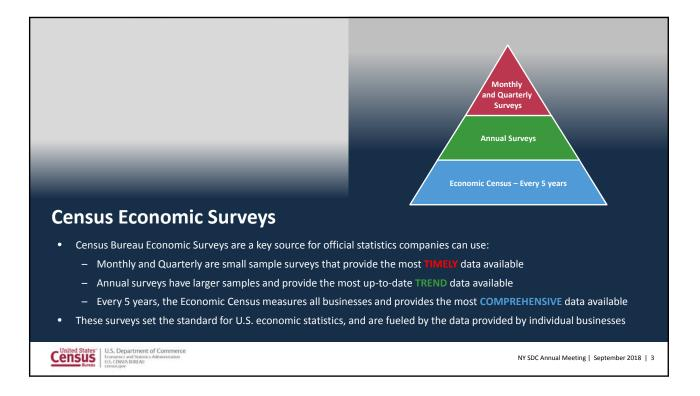
United States" U.S. Department of Commerce Economics and Statistics Administration U.S. CENDS BURRAU U.S. CENDS BURRAU

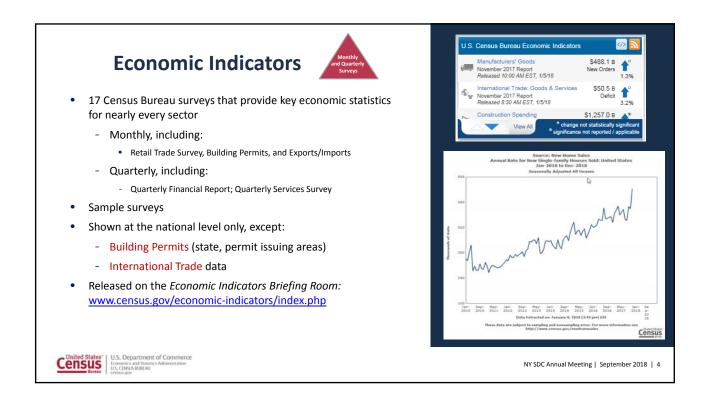
About the Census Bureau **Decennial Population** and Housing Census Every 10 years • The U.S. Census Bureau is the federal government's largest statistical agency. **Economic Census** Every 5 years • We conduct more than 130 censuses and surveys each year, including The Decennial Census – the once-a-decade population and housing **Census of Governments** count of the United States Every 5 years The American Community Survey – the ongoing annual survey of the nation's population Annual The Economic Census – the official five-year measure of American **Annual Retail Trade** business Annual The Census of Governments – identifies the scope and nature of the Plus more than 130 nation's state and local government sector surveys every year Our mission is to serve as the leading source of quality data about ٠ America's people, places, and economy. U.S. Department of Commerce Economics and Statistics Administration U.S. CINNIS RUREAU Communication NY SDC Annual Meeting | September 2018 | 2

NY SDC Annual Meeting | September 2018

American Community Survey

demographic and economic

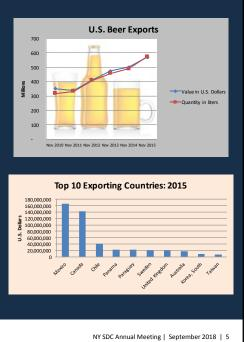


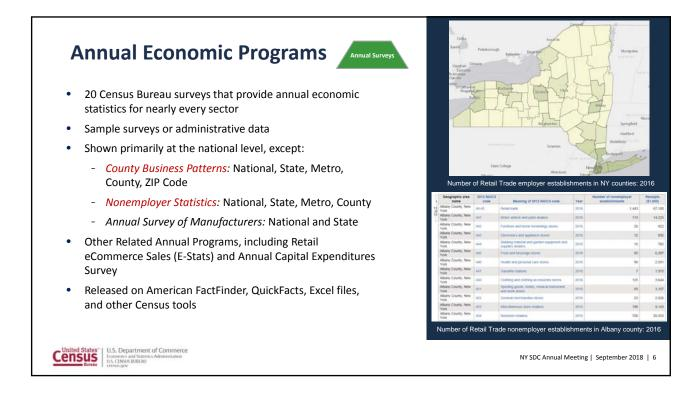




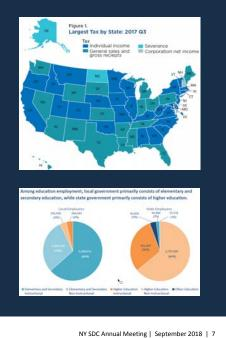
U.S. Department of Commerce Economics and Statistics Administration U.S. CENSUS BUREAU

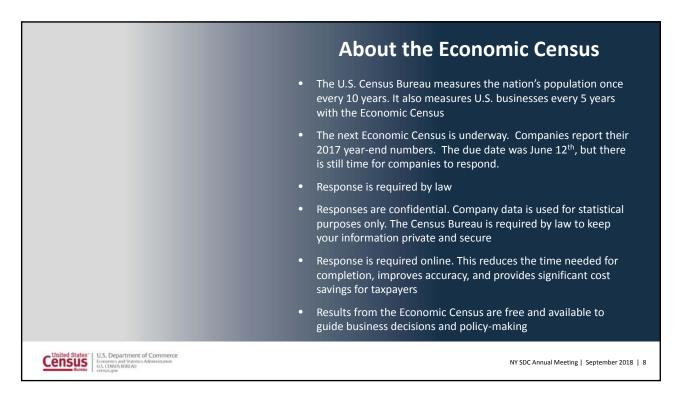
Census

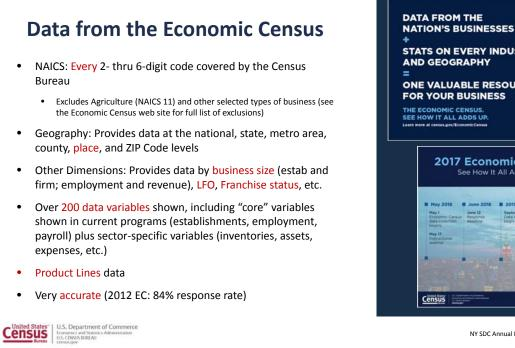






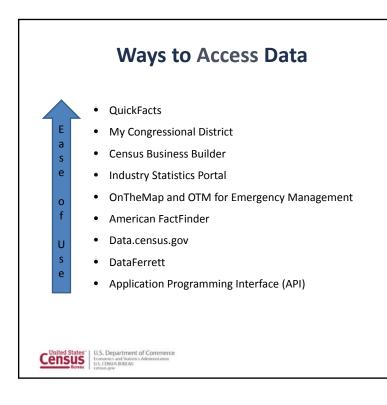


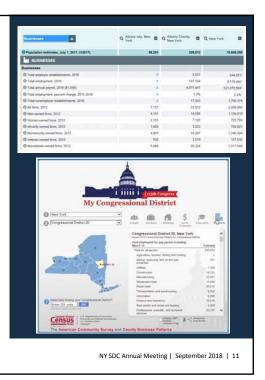





nsus	STATS ON EVERY INDUSTR AND GEOGRAPHY	
business (see	ONE VALUABLE RESOURCE FOR YOUR BUSINESS THE ECONOMIC CENSUS. SEE HOW IT ALL ADDS UP.	E Census
etro area,	Learn more at census.gov/EconomicCensus	Census
estab and <mark>tus</mark> , etc.	2017 Economic C See How It All Adds I	
riables yment, assets,	May 2010 June 2010 2019 Mag Ana 2010 Ana 2019 Mag Ana 2019 Ana 2019 <td>201 Cesenter 201 Cesenter 201 Cesenter 201</td>	201 Cesenter 201 Cesenter 201 Cesenter 201
	NY SDC Annual Meeti	ng September 2018 9
ease Date		

Publication Series	Report Title	Planned Release Date or Date Range				
Core Business Statistics	Economy Wide Business Statistics for the U.S First Look	September 2019				
	Comparative Statistics for the U.S. (2012 NAICS Basis): 2017 and 2012	December 2021				
	Bridge Statistics for the U.S. (2012 NAICS Basis): 2017 and 2012	December 2021				
\frown	Franchise	December 2021	Summary / Subject Series	Economy Wide Estable & Firm Size Summary Statistics by Revenue Size of Establishments	November 2020 - September 2021	
Seographic Area Statistics	Mining: Geographic Area Statistics	January 2020 - November		Economy Wide Estab & Firm Size Summary Statistics by	Coloring of Fact	
(U.S., States, Metro Areas, Counties, and Places)	Construction: Geographic Area Statistics	2020		Employment Size of Establishments		
	Manufacturing: Geographic Area Statistics]		Economy Wide Estab & Firm Size Summary Statistics for Single Unit and Multiunit Firms		
	Wholesale Trade: Geographic Area Statistics			Economy Wide Estab & Firm Size Summary Statistics by	-	
	Retail Trade: Geographic Area Statistics	1		Revenue Size of Firms		
	Services: Geographic Area Statistics			Economy Wide Estab & Firm Size Summary Statistics by Employment Size of Firms	-	
Subject Series : Products North American Product Classification System (NAPCS)	Product Lines: NAICS x NAPCS for the U.S. and States where applicable	November 2020		Economy Wide Estab & Firm Size Summary Statistics by Concentration of Largest Firms		
classification system (narcs)	Product Lines: NAPCS x NAICS for the U.S.			Economy Wide Estab & Firm Size Summary Statistics by Legal Form of Organization		
			Manufacturing: Detailed Statistics for the U.S.	1		
				Construction: Detailed Statistics for the U.S., Regions, and States	ates	
	<u>vww.census.gov/programs</u>		Mining: Detailed Statistics for the U.S.			
-survey	<u>s/economic-</u>		Mining Miscellaneous Subjects			
census/	about/release-		Construction: Miscellaneous Subjects			
schedu	es.html		Manufacturing: Miscellaneous Subjects			
			Services: Miscellaneous Subjects			
				Wholesale Trade: Miscellaneous Subjects		
				Retail Trade: Miscellaneous Subjects		
			Zip Code Statistics			




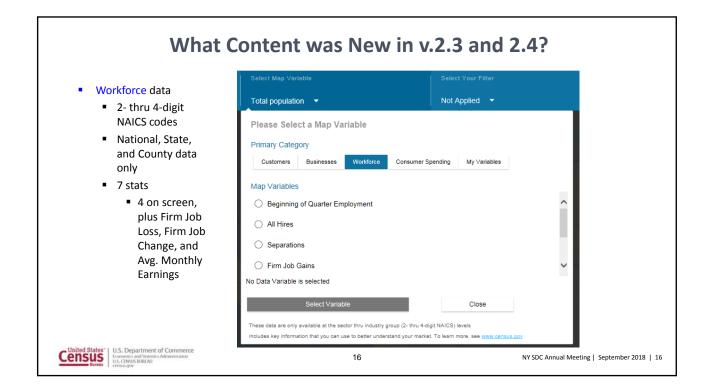


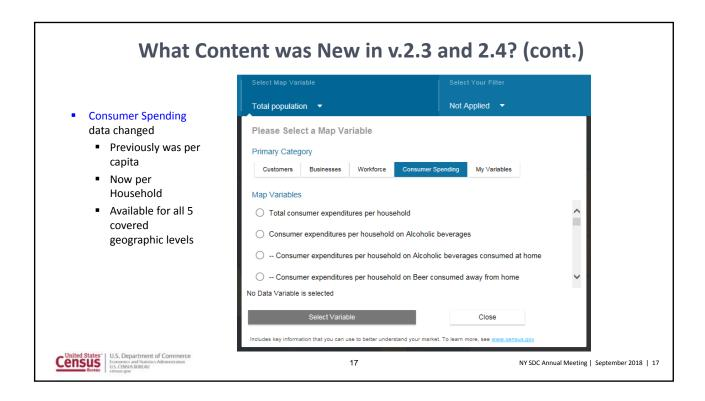


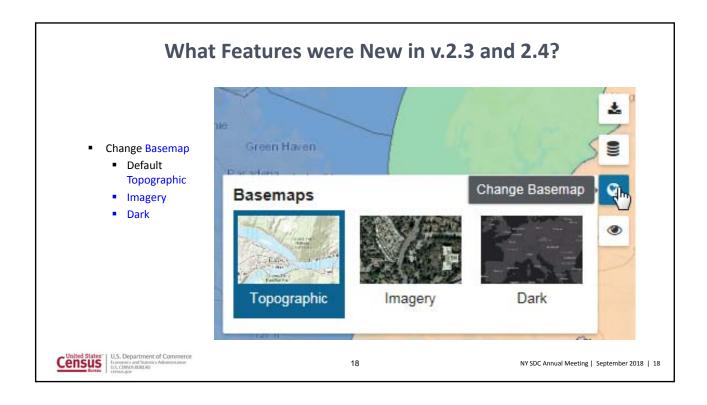


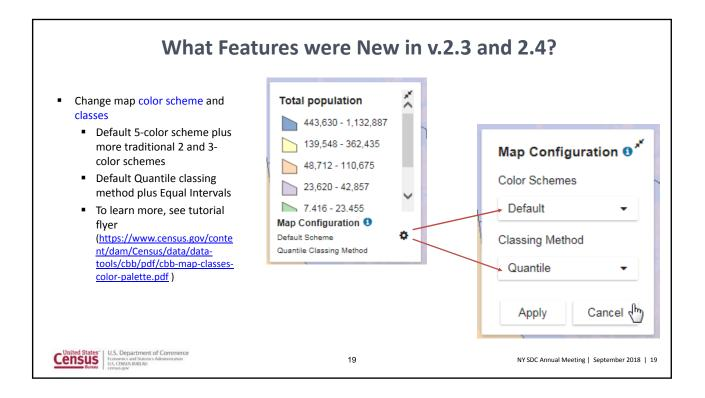


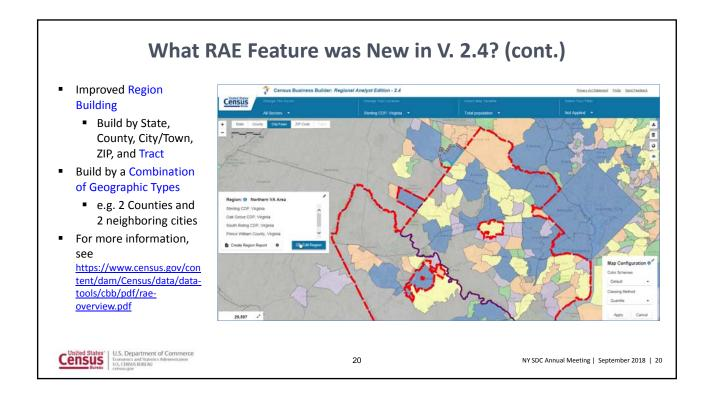












					What's			0	•••	_	0 (0			.010,			
	baU	late	d AC	S Da	ata (2016 to 2017	7)											
_	•				•				<i>.</i> .	,							
	Buil	din	g Pei	rmit	<mark>s</mark> data added (Sta	te, cou	nty, a	and city	/tow	/n (p	ermit is	suii	ng are	eas))			
	مامک	rto	d Du	blic	Sector data adde	d (Stat	ch a	ta only i	linch	udad	c ototo o	ndl	ر ادىم	aovornm	ont	c))	
-	Jele	cie	uru	SIIC		u (Jiai	c ua	ta oniy	inco	uues	s state a	nu	ocal	Bovernin	ent	5]]	
	Link	fro	m R	egio	n Summary Repo	rt to In	divid	lual Rep	orts								
				Ŭ													
•	Bug	Fix	es ar	nd o	ther Usability Im	provem	ents										
	-														-		
	GEOID	FIPS	FIPS	FIPS	Name	1-unit	1-unit	1-unit Value		2-units	2-units Value	3-4	3-4 units	3-4 units Value	5+	5+ units	5+ units Value
	GLOID	State	County	Place	Nonic	Bldgs	Units	1 and value	Bldgs	Units	2-units value	Bldgs	Units		Bldgs	Units	St units value
				01000		9	9	1,352,464	0			0	0	0	12	109	
					Altamont village	0	0	0	0	-			0	-	0	0	
	3606211			06211	Berne town Bethlehem town	2	2	370,000	0		-		0	-	0	-	
	3606354				Bethlehem town Coevmans town	67	67	15,675,168	0				0		0		
	3616694				Coeymans town Cohoes	2		370,000	0			0	0		0	0	-
	3617332				Colonie village	3		696,000	1			0	0	-	0	0	-
	3617343				Colonie town	138		32.368.723	2			9	36		8	197	
					Green Island village	138	158	52,308,723	0			9	0		1		
	3631104				Guilderland town	35		9,401,000	0			0	0		9	132	
	3640002				Knox town	1	1		0				0		0		
					Menands village	2		600,000	0	-	-		0	-	0	-	-
	3646536				New Scotland town	12		2,415,276	0	-	-	-	0	-	0	-	-
	3646536				Ravena village	1		300,000	0				0		0		
	3650672	36			Rensselaerville town	4		1,225,000	0	-		-	0	-	ō	-	-
	3650672 3660675		001			0			0				0		ō	0	
	3650672 3660675 3661181	36		77684	Voorheesville village				0				0		0		
	3650672 3660675 3661181	36 36	001		Voorheesville village Watervliet	0	0	0									
	3650672 3660675 3661181 3677684 3678674	36 36 36	001 001	78674		0	0	0	0			0	0	0	0	0	-

