


Economic Census Overview New York State Data Center October 6, 2022

Lillyana Najafzadeh – U.S. Census BureauRespondent Outreach and Promotion Branch
Economic Management Division (EMD)







Agenda

- Economic Census overview
- Why response makes a difference
- Census Bureau data tools
- Response promotion
- Q & A



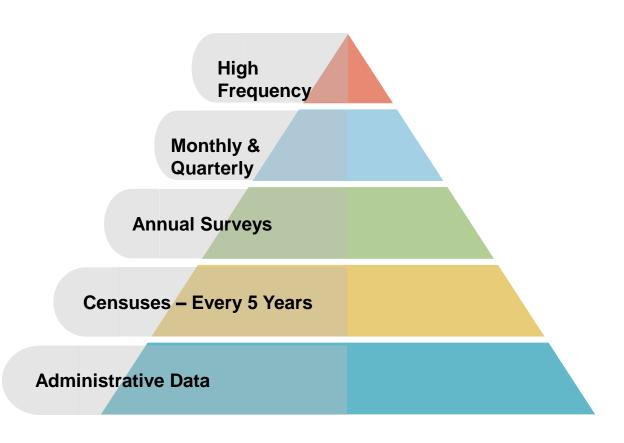
Economic Census Overview



Economic Programs

Census Bureau economic programs are a key source for official statistics:

- NEW High Frequency data
- Monthly and quarterly small sample surveys provide the most TIMELY data available
- Annual surveys have larger samples and provide the most up-to-date <u>TREND</u> data available
- Every 5 years, the Censuses measure all businesses and governments and provide the most
 <u>COMPREHENSIVE</u> data available
- Plus, <u>FOUNDATIONAL</u> administrative data from the Business Register to supplement or produce additional economic products



These programs set the standard for U.S. economic statistics, and are fueled by the data provided by businesses and governments

About the Economic Census

- The U.S. Census Bureau measures the nation's population once every 10 years. It also measures U.S. businesses every 5 years with the Economic Census.
- The next Economic Census will be conducted starting in January 2023. Companies report their 2022 year-end numbers.
- The Census is conducted online. Response deadline is March 15th.
- Responses are confidential. Company data is used for statistical purposes only. The Census Bureau is required by law to keep information provided private and secure.
- Response is required by law.





Information Required

The Economic Census asks for the following information for each business location:

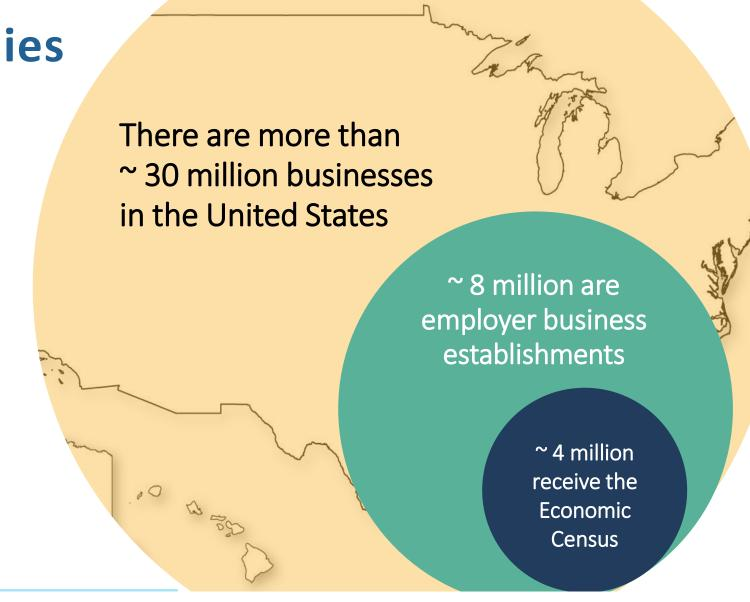
- Employer Identification Number
- Physical location
- Primary business activity
- Sales, receipts, or revenue
- Employment and payroll
- Industry-specific questions
 - Different versions of the Census for each industry





Note: Most companies do not receive the Economic Census

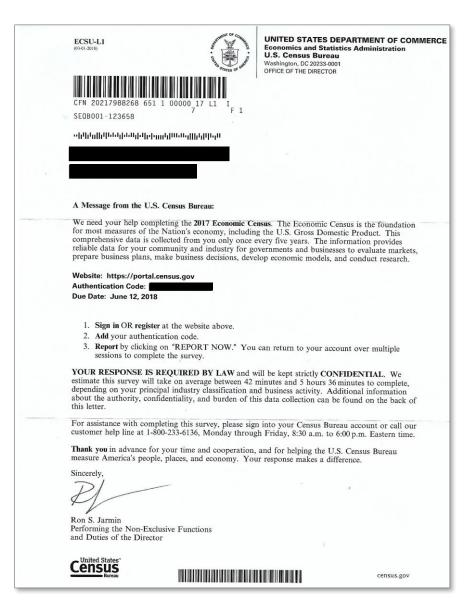
- Only businesses with employees, and
- Only a sample of smaller businesses are required to respond





Program Specifics

- Official letters mail at the end of January 2023
 - Letters include unique authentication code to access survey online
- Respondents will be instructed to set up online account on secure website to complete survey
 - Similar to other online accounts with email username, password, security questions
 - Response URL is portal.census.gov
- Help will be available online and via telephone
- Response deadline is March 15, 2023





About the Data Provided

- The Economic Census provides the most comprehensive data available. It is the only official source of statistics down to the local level.
 - First data release is planned for early 2024.
- Responses from each company are aggregated to create official statistics for all U.S. industries and geographies.
 - Information from individual businesses can never shared Census is required by law to protect confidentiality.
- The Economic Census also sets the statistical benchmark for all other economic surveys – making analysis for annual, quarterly and monthly surveys possible.
- Results from all Census economic surveys are free and available online for companies to use for business planning.





Our message for businesses who receive the Economic Census:

Your Response Makes a Difference





Census Data Stories Campaign

Focus group research confirms that people are more motivated to respond to Census business surveys when they learn that Census economic data is available for them to use and that their response helps make that possible.

Based on these findings, the 2022-2023 Census "Data Stories" campaign gives specific, succinct examples of how people use Census Bureau statistics for their business, showing actual Census data.

MEET LINDA

Linda used Census Bureau data to help find the best location for her new bakery — statistics made possible by your response to the Economic Census.

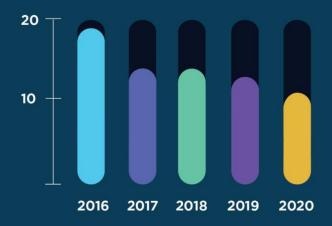
Thank you for your response.



Local Business Profile

Bakeries — Franklin County, Ohio

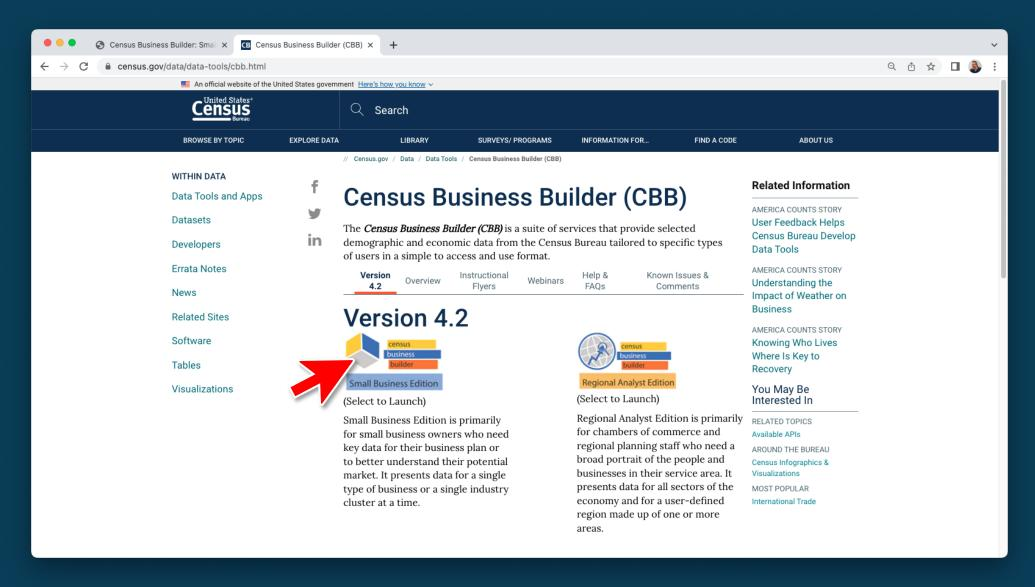
Average employment per employer

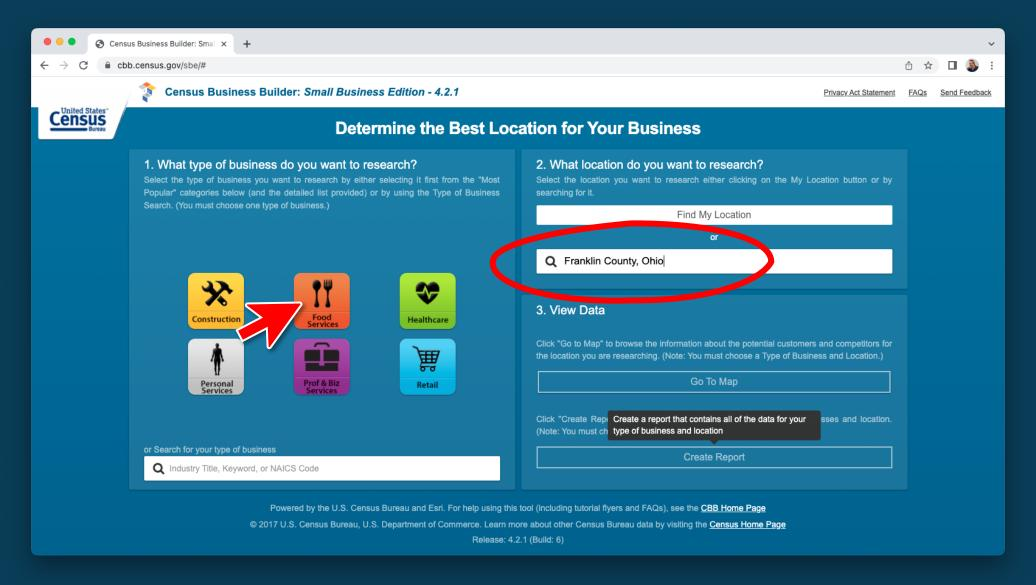


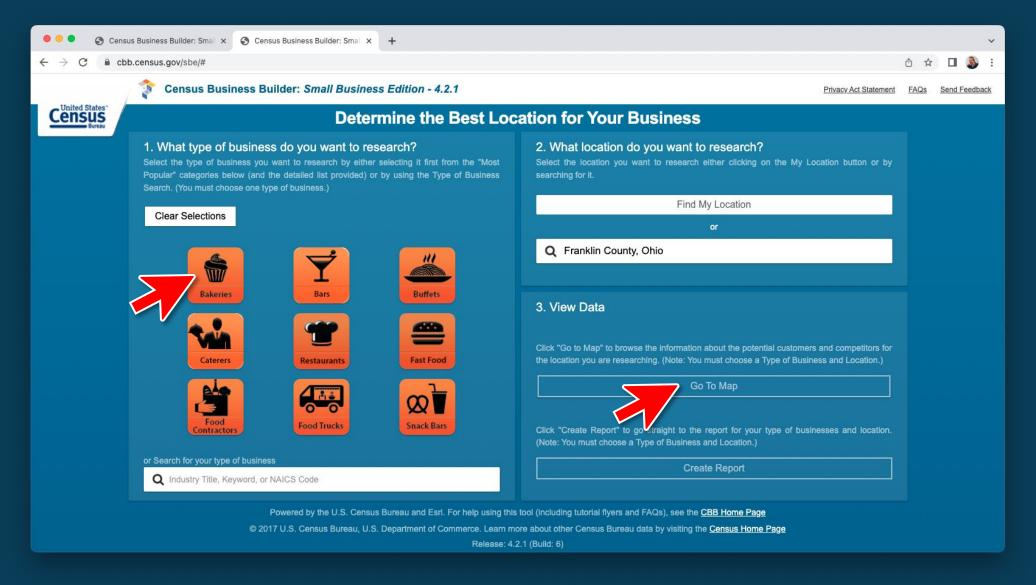
Total # employer establishments (2020)

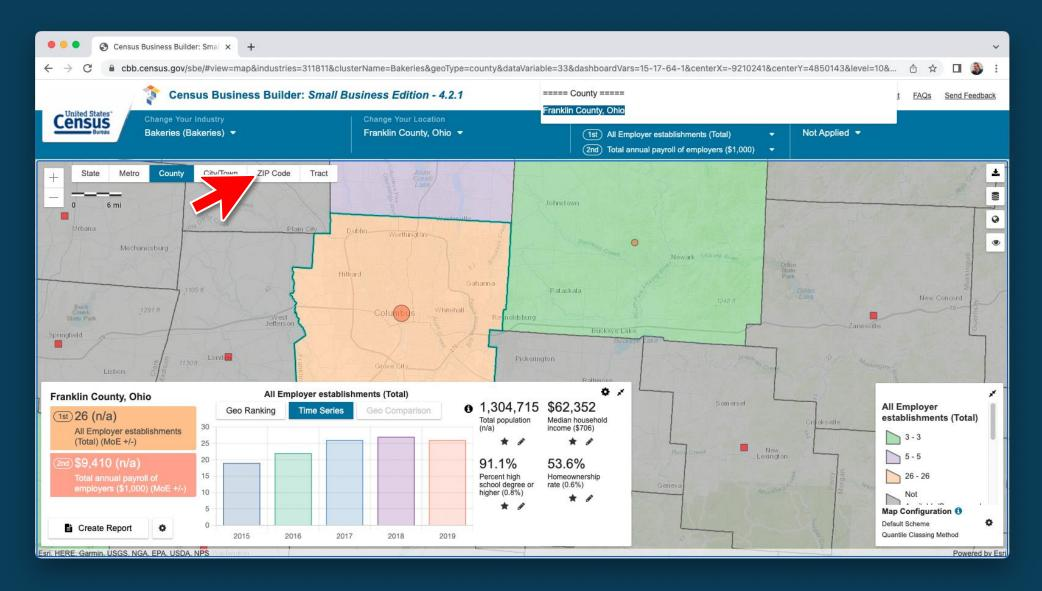
\$26K Average payroll per employee (2020)

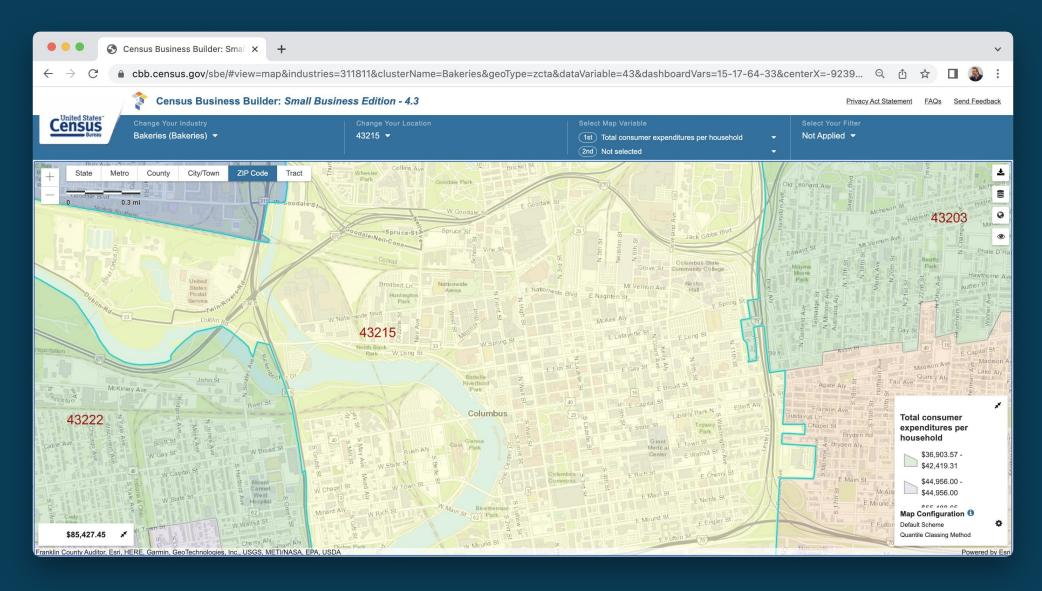
Source: Census Business Builder Local Business Profile, Census.gov/data/data-tools/cbb.html

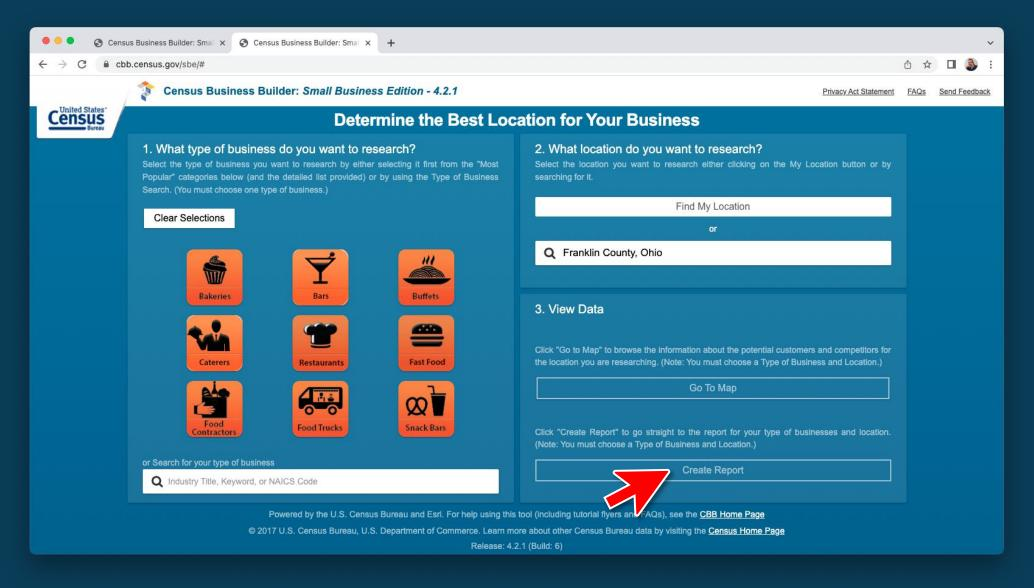


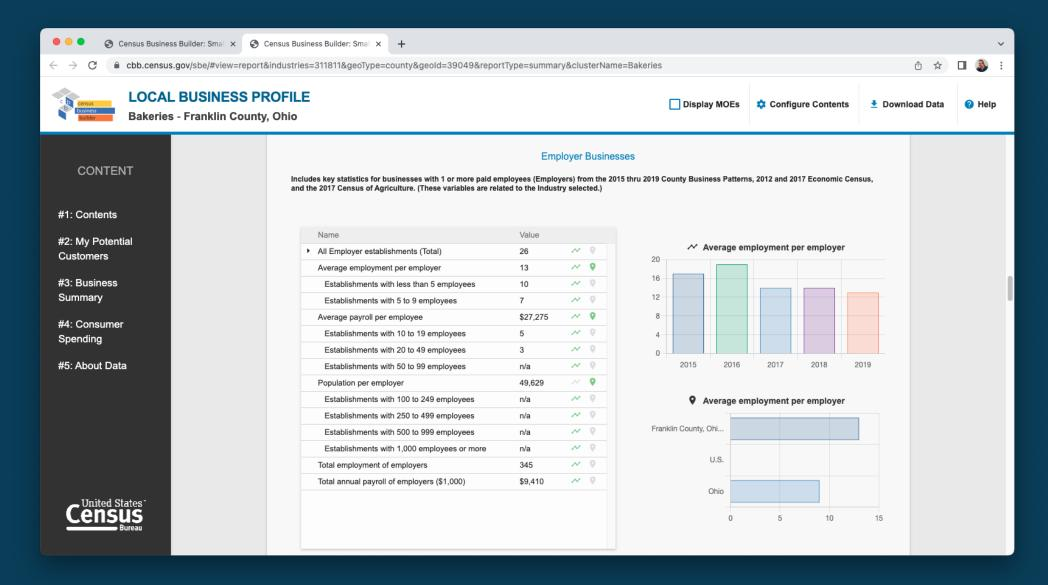


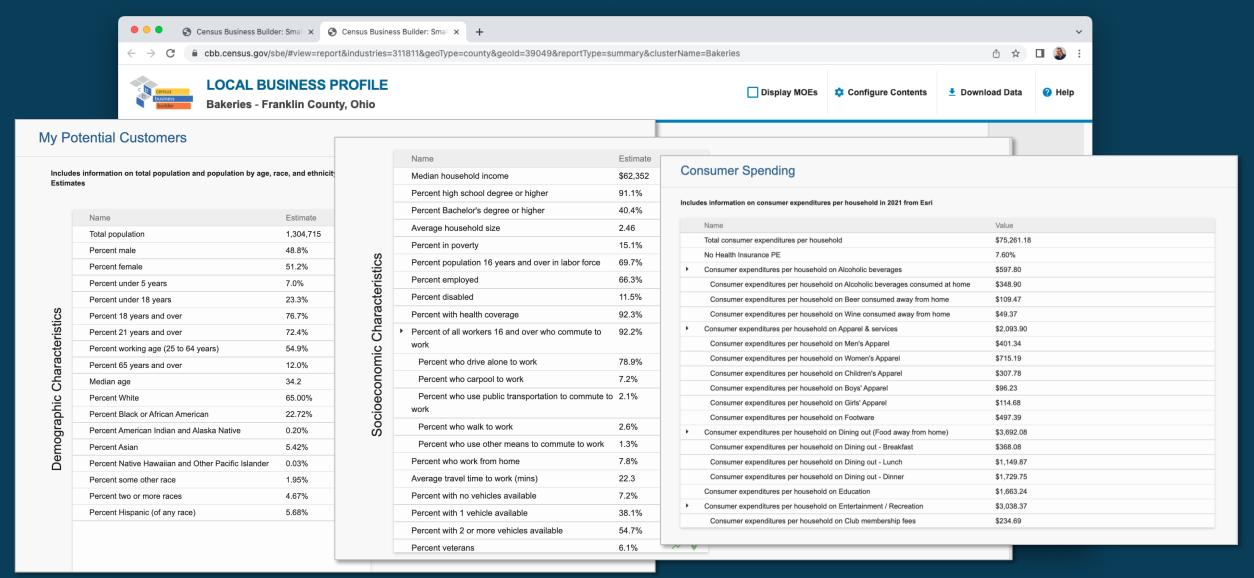










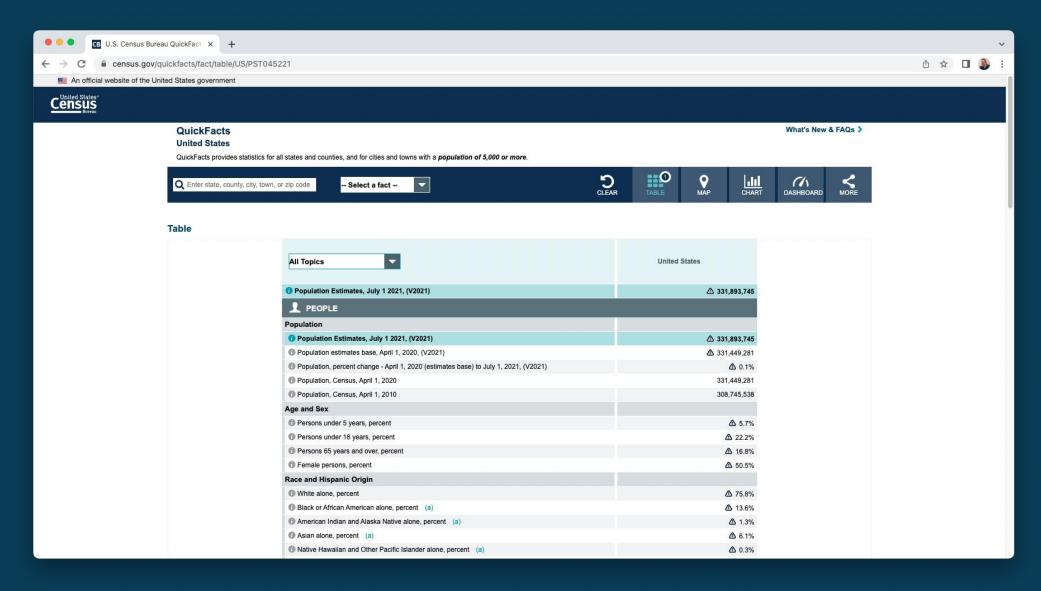


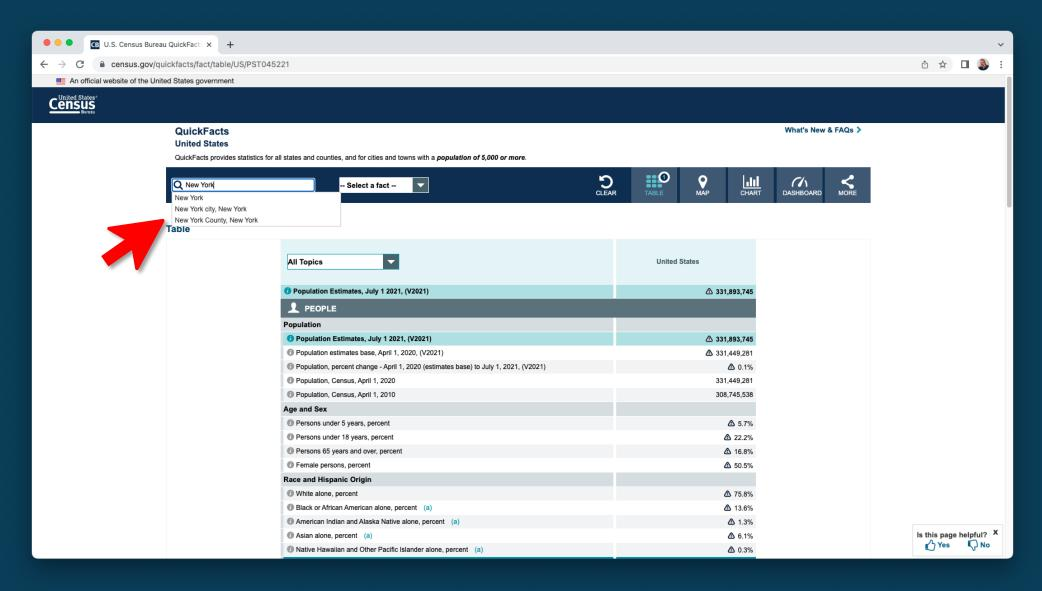
MEET PAULA

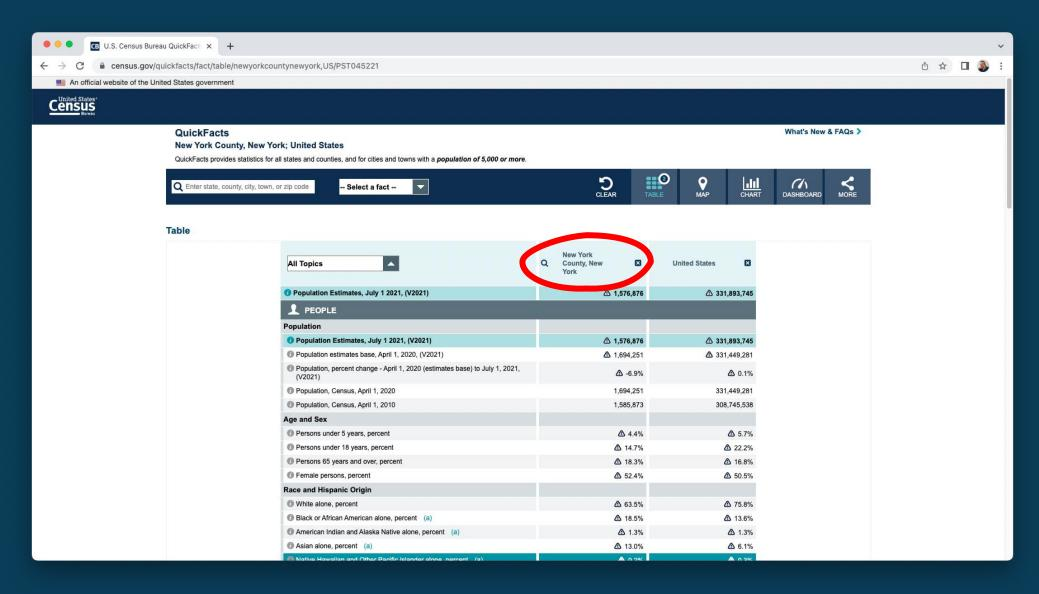
Paula's team used Census data to set their economic development plan for Manhattan — statistics made possible by your response to the Economic Census.

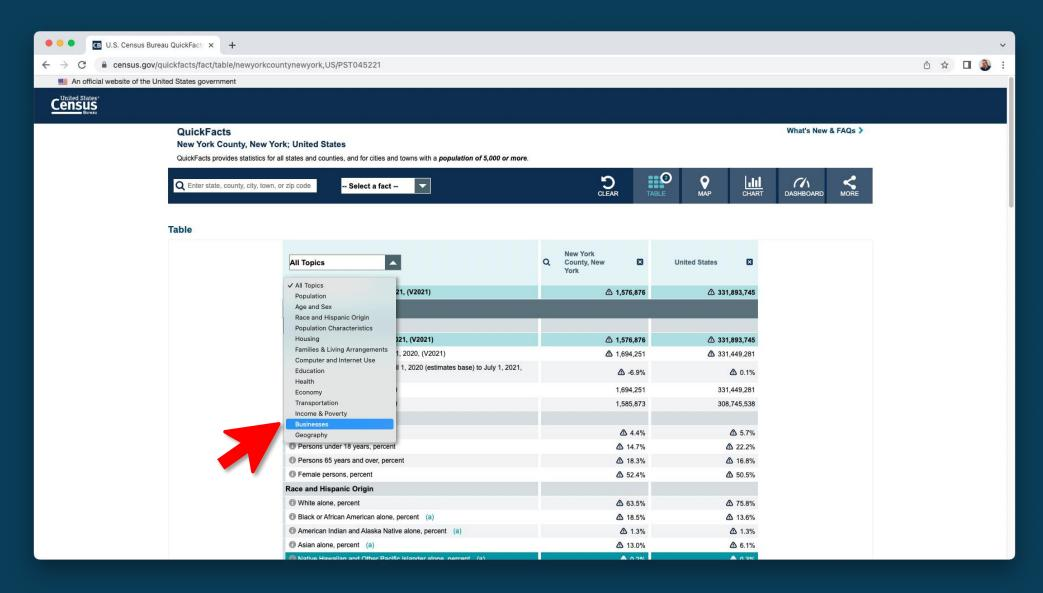
Businesses	Q	New York County, New York
1 Population Estimates, July 1 2021, (V2021)		1,576,876
M BUSINESSES		
Businesses		
1 Total employer establishments, 2020		99,048
1 Total employment, 2020		2,355,277
1 Total annual payroll, 2020 (\$1,000)		275,961,220
1 Total employment, percent change, 2019-2020		1.2%
1 Total nonemployer establishments, 2019		219,769
All employer firms, Reference year 2017		86,330
Men-owned employer firms, Reference year 2017		52,638
Women-owned employer firms, Reference year 2017		18,965
Minority-owned employer firms, Reference year 2017		20,596
Nonminority-owned employer firms, Reference year 2017		56,168
1 Veteran-owned employer firms, Reference year 2017		2,374
Nonveteran-owned employer firms, Reference year 2017		74,680

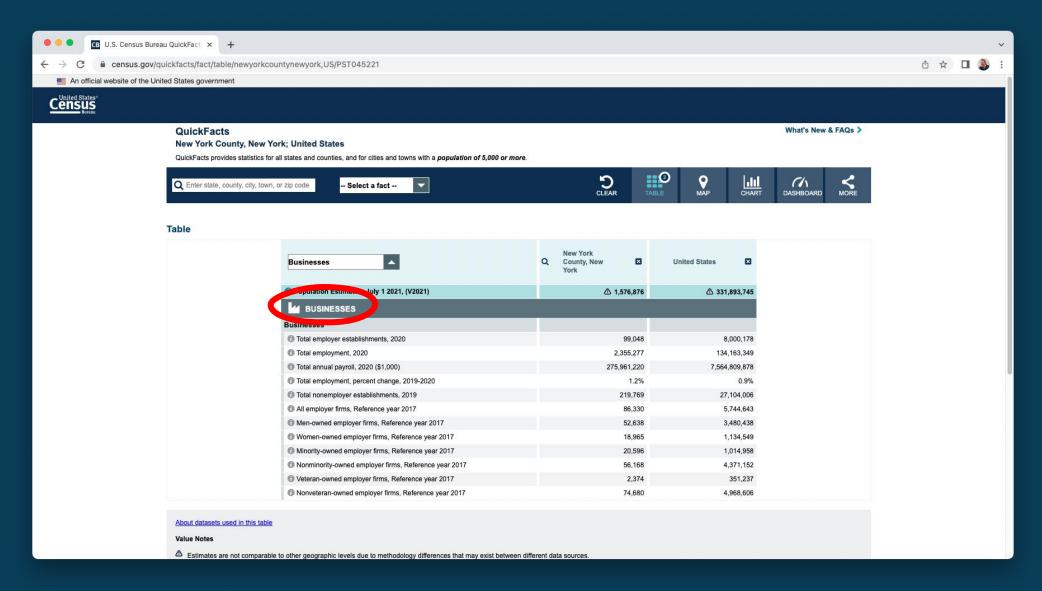






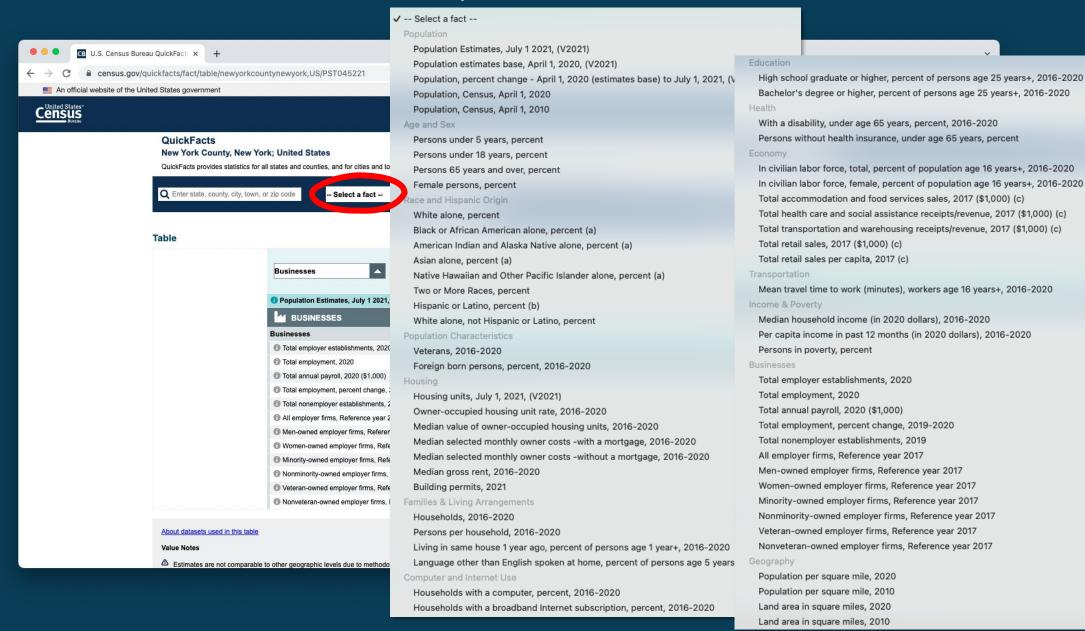






QuickFacts

https://census.gov/quickfacts



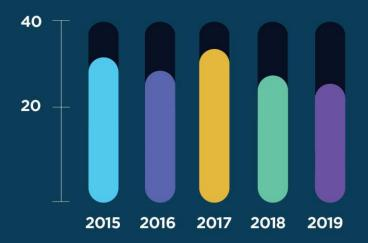
MEET JOSEPH

Joseph used Census Bureau data to help secure a small business loan — statistics made possible by your response to the Economic Census.

Thank you for your response.



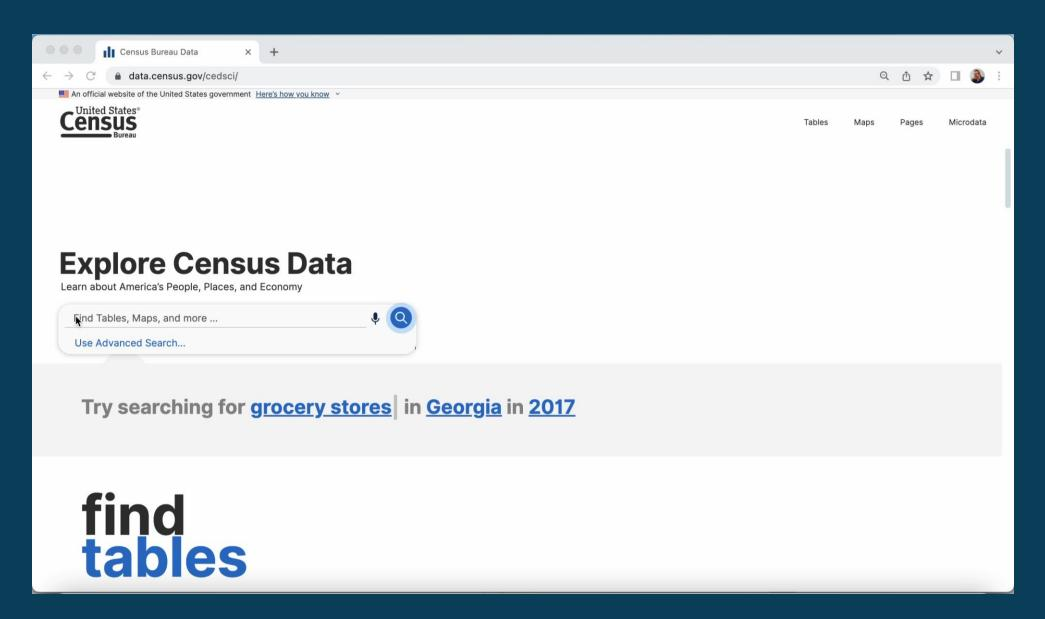
Sector Code: 4531— Florists Montgomery County, MD All Employer Establishments

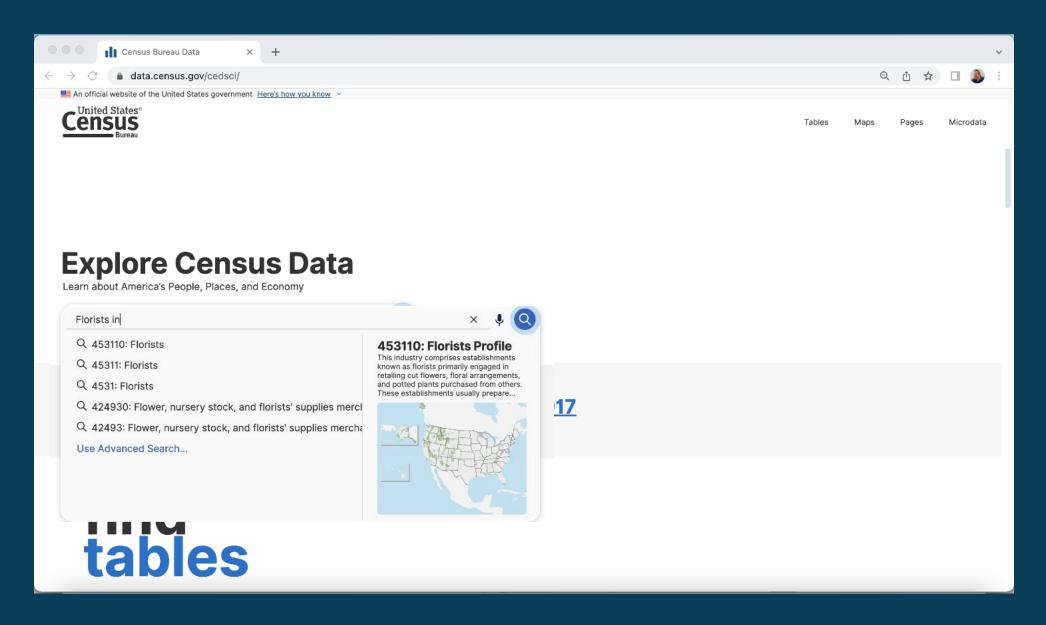


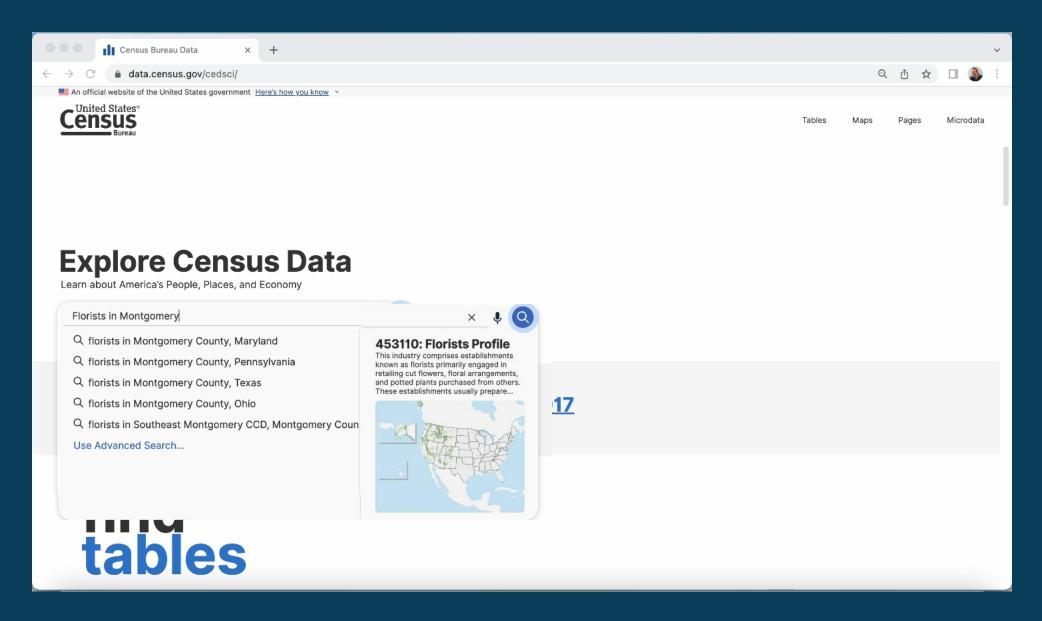
7 Average number of employees

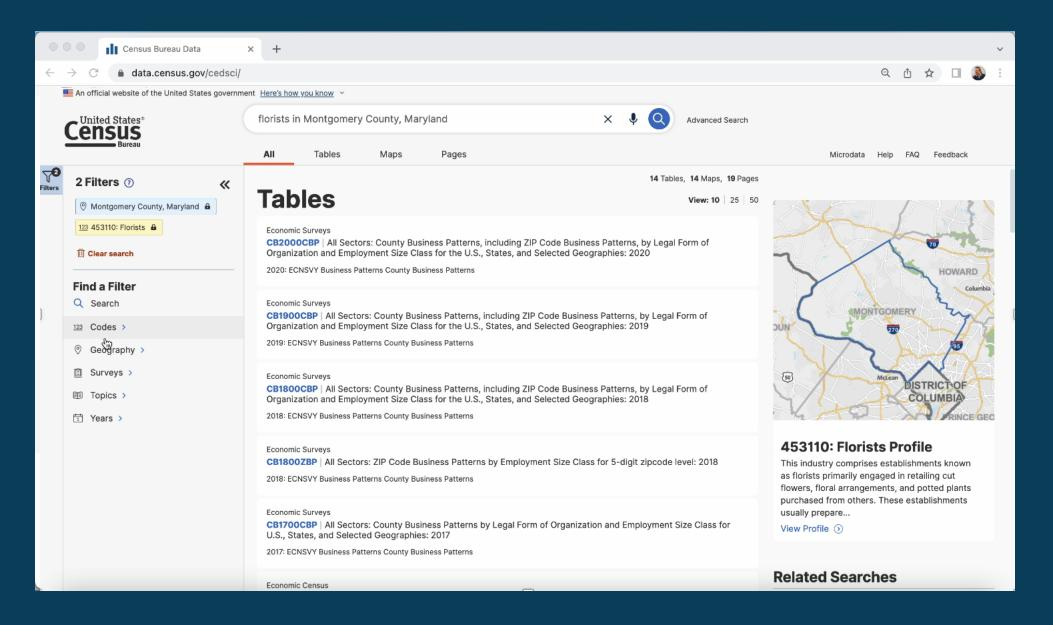
\$27K Average payroll per employee

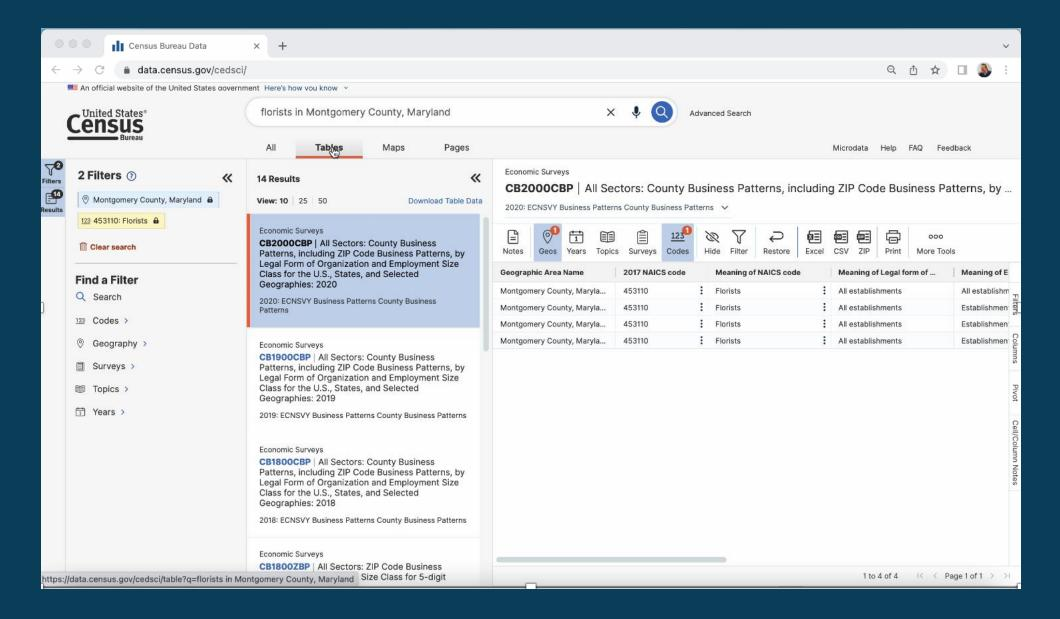
Source: Census Business Builder Local Business Profile. cbb. census.gov/sbe

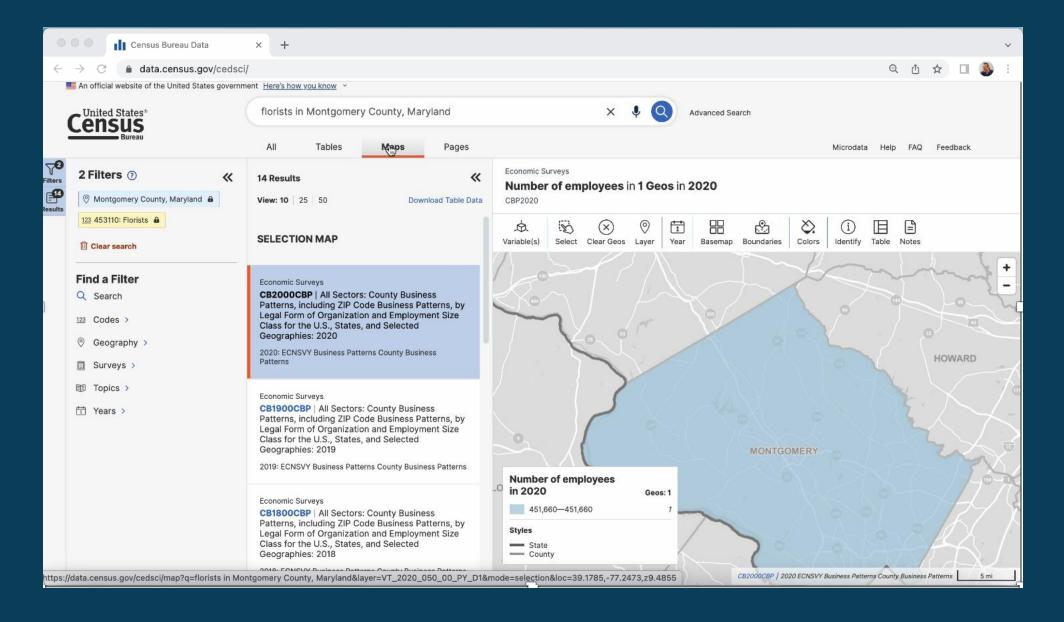












Census Bureau Data Tools - Free and Available Online

Data by industry and geography

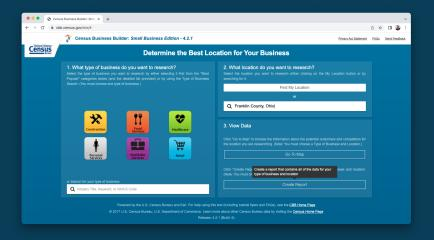
Data by geography

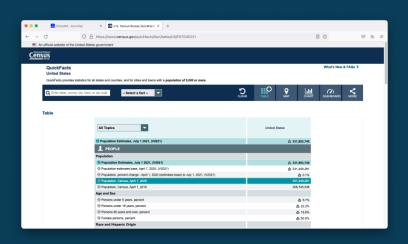
Explore all Census Bureau data

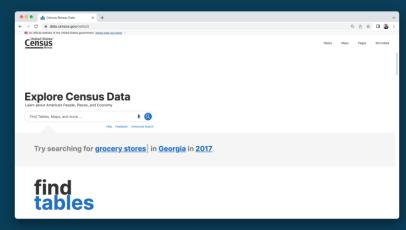
http://cbb.census.gov/sbe

www.census.gov/ quickfacts

data.census.gov



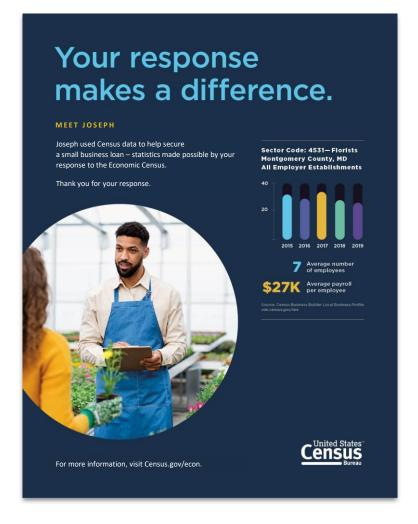













Census Data Stories Campaign

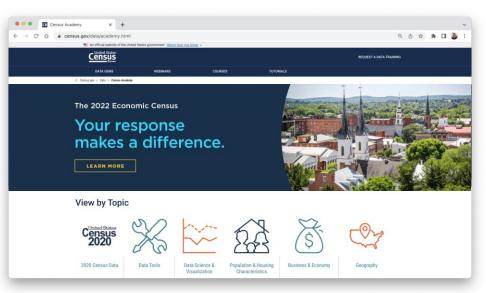














Census Data Stories Campaign



Linda used Census Bureau data to help find the best location for her new bakery.

Columbus - Franklin County, OH



Jerome used Census Bureau data to project hiring needs for his new construction site.

NYC - Queens County, NY



Annie used Census Bureau data to set salary levels for her medical staff.

Dallas County, TX



Joseph used Census Bureau data to help secure a small business loan.

Montgomery County, MD



Sara used Census Bureau data for her factory's inventory planning

Houston – Harris County, TX



Hellen used Census Bureau data to help set sales prices for new home listings.

Los Angeles County, CA



Paula's team used Census Bureau data to set their economic development plan for the city.

Atlanta – Fulton County, GA New York, NY Customizable by city



Angelo used Census Bureau data to find the best location for his new restaurant.

Chicago - Cook County, IL



Alex used Census Bureau data to help secure a small business loan

Miami-Dade County, FL



Kevin used Census Bureau data to help project staffing needs for next quarter.

Denver County, CO



Benita used Census Bureau data to help find the best location for her new shop.

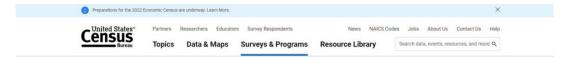
San Juan Municipio, PR

Response Promotion




Census.gov/econ

- Economic Census promotional website launched on September 18: census.gov/econ
 - Information for Respondents
 - How Your Response Makes a Difference
 - Information for Partners/Promotional Materials
- Brochures will be available for distribution
 - English and Spanish-language versions
- Additional advertising and promotional materials with opportunity for customization coming in October.
- Economic Census logo will also be available for partner communications



Share f y in



Your Response Makes a Difference

The Economic Census is the official five-year measure of American business and the economy. Data provided by businesses fuels the most comprehensive economic statistics available, representing all U.S. industries and geographies. The Census is conducted in early 2023 - response is due by March 15th and

Quick Links Learn more about the Economic Census Information for Respondents Island Areas

Annual and Monthly Economic Surveys













United States The 2022 Economic Census

Your response makes a difference.

MEET LINDA

U.S. Census Bureau **Economic Surveys**

The Census Bureau conducts more than 30 economic surveys each year, providing official statistics companies

Monthly and quarterly surveys have smaller samples and provide the most timely data available.

nd data available.

nnual surveys have larger samples d provide the most up-to-date

5 years, the Economic Census reasures all businesses and provides the most comprehensive data available.

can use:

Linda used Census Bureau data to help find the best location for her new bakery – statistics made possible by your response to Census economic surveys.

Local Business Profile Bakeries — Franklin County, Ohio Average employment per employer



70tal # employer establishments (2020)

\$26K Average payroll per employee (2020)

En Español

Census Census

su respuesta hace diferencia.



Oficina del Censo de los Estados **Unidos Encuestas** Económicas

La Oficina del Censo realiza anualmente más de 30 encuestas sobre la economía, proporcionando estadísticas oficiales que las compañías pueden utilizar:

Las encuestas mensuales y trimestrales poseen muestras pequeñas y roporcionan los datos disponibles is actualizados.

> encuestas anuales poseen muestras randes y proporcionan los disponibles más actualizados ndencias en el mercado.

> > os, el Censo Económico los negocios y proporciona ponibles más detallados.

CONOZCA A LINDA

Linda utilizó los datos de la Oficina del Censo para ayudarla a encontrar la mejor localización para su nueva respostería — estadísticas que existen gracias a su respuesta al Censo Económico.

Perfil Local del Negocio Reposterías — Condado de Franklin, Ohio Promedio de empleo por establecimientos con empleados



28 Número total de establecimientos con empleados (2020)

\$26 mil Promedio de nómina por empleado (2020)



Communications to Your Organization

We will provide three emails to forward on to your organization in the first quarter of 2023, with a request to send out around the 15th of each month.

January 15th

 Week of January 15th – Introduction and information about the Economic Census mail out end of the month

February 15th

Information for respondents and invitation to webinar

March 15th

Due date reminder (March 15, 2023)

Additional information and promotional materials will be provided later this fall.







Q & A